



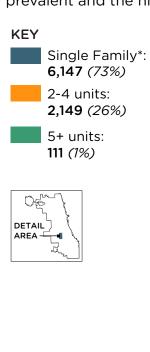
## West Englewood: Community Potential - Home Energy Upgrades

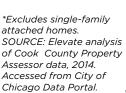
Chicago families can reduce energy use by more than 50%, curb emissions, and benefit from healthy, safe, and resilient homes and communities. This analysis of community energy potential is part of a city residential home energy upgrade plan for single-family and 2-4 flat homes, developed in partnership with the City of

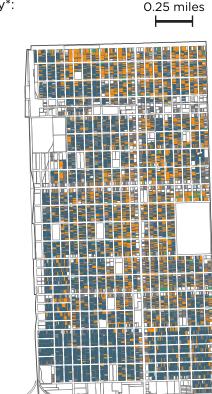
Chicago. These home types represent nearly 93% of Chicago's over 438,000 residential buildings. This effort complements the Mayor's climate and energy strategy and the City's commitments for stable, affordable, and healthy homes and neighborhoods. For more info: ElevateNP.org/Chicago-Retrofit-Roadmap

## West Englewood Housing Stock

Chicago's residential building stock has provided homes for generations of families, the majority built prior to 1942. The West Englewood community has 8,407 residential buildings, 73% of which are single family. The five home types shown below are a combination of the most prevalent and the highest potential for energy savings.









2-4 flats, Pre-1942 Frame construction Qty: **959** 



2-4 flats, Pre-1942 Brick/masonry construction Qty: 1,123



Single family, Pre-1942

Brick/masonry construction

Qty: 948



Single family, Pre-1942 Frame construction Qty: **3,913** 



Single family, 1942-1978 Brick/masonry construction Qty: **851** 

## **Upgrade Technical Potential**

Single family and 2-4 flat homes in West Englewood have significant home energy upgrade potential. The upgrades may include improving the building envelope, swapping gas stoves for electric, and electrifying heating to reduce utility costs while adding cooling in the summer. Solar panels can provide additional cost and carbon savings.

	Annual % Energy Savings	Annual Utility Bill Savings	Annual Carbon Savings	Annual Savings Per Home
Energy efficiency and switch to heat pump for heating and cooling	64%	\$5.7 million	62,000 metric tons	<b>60-65%</b> \$500-1,000 <i>4-11 metric tons</i>
Energy efficiency and switch to all electric	67%	\$6.3 million	64,000 metric tons	<b>65-68%</b> \$600-1,100 <i>4-12 metric tons</i>

Energy, bill, and carbon savings for deep home energy upgrades for the above five home types in West Englewood.

The community area potential was derived by applying optimized modeled energy upgrade outputs from the National Renewable Energy Laboratory's ResStock $^{\text{TM}}$  tool to the home types and number of homes in each Chicago community area. For example, an iconic Chicago bungalow with radiators has upgrade packages designed and optimized specifically for its home type.

Across Chicago as a whole, these upgrades can achieve over **\$220 million** in annual utility bill savings for Chicago families, and over 2.5 million metric tons of annual carbon savings.



